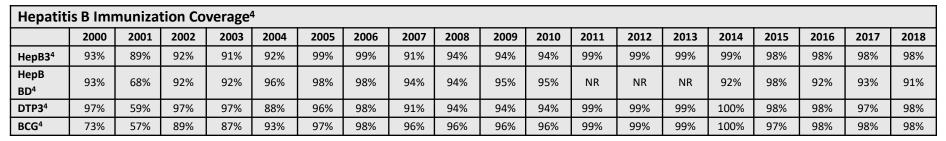
Country Demographics ^{1,2,3}			
Total population (2017) ¹	50,982,212		
Urban population (% of total, 2016) 1	83%		
Health expenditure per capita (\$US, 2016) ²	\$2043.9		
Health expenditure, total (% of GDP, 2016) ²	7.3%		
Total births (2017)¹	451,370		
Surviving infants (2017) ¹	450,279		
Life expectancy at birth (years, 2017) ²	82.6 yrs		
Number of districts (2013) ³	254		

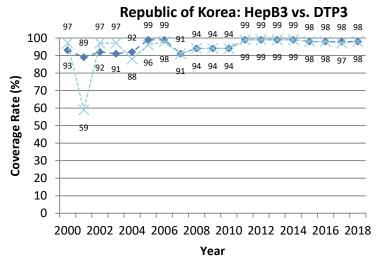
HBsAg Prevalence ⁶		
Pre-vaccine HBsAG+ (%)	5%	

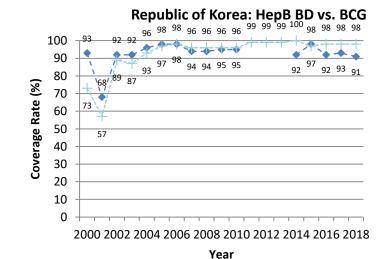
Liver Cancer as Cause of Cancer Death (in Men)⁵

Year: 2018 Ranking: 2

2018 Country Comparison in Western Pacific Region ⁴				
	South Korea	Korea Highest coverage in WPR Lowest coverage in		
HepB3 ⁴	98%	100% (Brunei Darussalam, Cook Islands, Niue)	44% (Samoa)	
HepB BD⁴	91%	100% (Cook Islands, Nauru, Palau)	25% (Papua New Guinea)	









Abbreviations: NA= not applicable; NR= no report; HepB BD= birth dose within 24 hours; HepB3= at least 3 doses of HepB vaccine; HBsAg= HepB surface antigen. Data Compiled by APAVH 2019: WHO WPRO Hepatitis B control: country profile 2017¹, World DataBank: World Development Indicators database², Immunization Summary: A statistical reference containing data through 2013³, WHO Vaccine-Preventable Diseases: Monitoring System. 2019 global summary⁴, Global Cancer Observatory: Cancer Today-IARC⁵, Western Pacific Regional Plan for Hepatitis B control through Immunization⁶, National Immunization Data – EPI summaries by country⁷, WPRO TAG meeting 2013⁸

---X--- DTP3

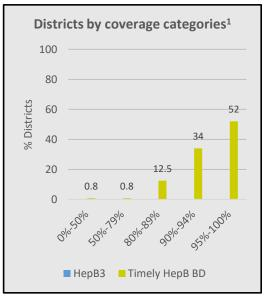


- 🔷 - HepB BD

BCG

National Policies on Hepatitis B Screening for Pregnant Women		
Mandatory HepB screening in all pregnant women (Y/N) ⁸	Υ	
-If Y, mandatory reporting of HBs-Ag positive pregnant women to public health department (Y/N) ⁸	Υ	
HBIG administered with HepB BD to infants born to HBsAg positive women (Y/N)8	Υ	
- If Y, is it free? (Y/N) ⁸	Υ	

- If Y, is it free? (Y/N) ⁸	Υ
National Policies on Hepatitis B Immunization ⁷	
Universal newborn HepB immunization (Y/N) ⁷	Y
- If Y, year introduced ⁷	1983
-HepB3 nationwide ⁷	1995
-Free for all newborns (Y/N) ⁸	Υ
-If free, state year introduced:	
Catch-up immunization program for unvaccinated children (Y/N) ⁸	N
- If Y, year introduced	
-Free for all unvaccinated children (Y/N)	
-If free, state year introduced:	
Immunization program for health care workers (Y/N) ⁸	Y
- If Y, year introduced ⁸	2004
-Free for all health care workers(Y/N)	
-If free, state year introduced:	
HepB newborn immunization included in multiyear plan for EPI (Y/N) ⁸	Y
HepB BD in schedule (Y/N) ⁷	Y
Systems to monitor HepB BD ⁷	Hospitals, HCs
Systems to deliver HepB BD ⁷	Hospitals, HCs
HepB vaccine funding other than country government (Y/N)	
-If Y, please specify funding source:	



National Policies on Chronic Hepatitis B Treatment		Certification Status ¹	Certification Status ¹	
Treatment for chronic HBV infection covered (Y/N) ¹	N	Year certification report received		
- If Y, year introduced -Interferon (Y/N) -Oral antiviral (Y/N)		Year certification panel convened Jan 2	2008	
		Year certification approved Jun 2	n 2008	
		Approved with prevalence <1% or <2%? <1%	% in children	

